



# **ENVIRONMENTAL PRODUCT DECLARATION**

IN ACCORDANCE WITH EN 15804+A2 & ISO 14025 / ISO 21930

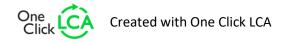
Iccuna MSE inward opening wood-aluminium window Iccuna Oy



### **EPD HUB, HUB-3372**

Published on 27.05.2025, last updated on 27.05.2025, valid until 26.05.2030

Life Cycle Assessment study has been performed in accordance with the requirements of EN 15804, EPD Hub PCR version 1.1 (5 Dec 2023) and JRC characterization factors EF 3.1.









# **GENERAL INFORMATION**

### **MANUFACTURER**

Manufacturer	Iccuna Oy
Address	Metallitie 6, 33470 Ylöjärvi, Finland
Contact details	teemu.haapalahti@iccuna.fi
Website	www.iccuna.fi

### **EPD STANDARDS, SCOPE AND VERIFICATION**

Program operator	EPD Hub, hub@epdhub.com
	EN 15804+A2:2019 and ISO 14025
Reference standard	EN 13604+A2.2019 and 130 14023
PCR	EPD Hub Core PCR Version 1.1, 5 Dec 2023
	EN 17213 Windows and doors
Sector	Construction product
Category of EPD	Third party verified EPD
Scope of the EPD	Cradle to gate with options, A4-A5, and modules C1-C4, D
EPD author	Miia Toivo, Iccuna Oy
EPD verification	Independent verification of this EPD and data,
	according to ISO 14025:
	☐ Internal verification ☐ External verification
EPD verifier	Haiha Nguyen, as an authorized verifier acting for EPD Hub Limited

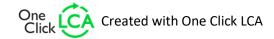
This EPD is intended for business-to-business and/or business-to-consumer communication. The manufacturer has the sole ownership, liability, and responsibility for the EPD. EPDs within the same product category but from different programs may not be comparable. EPDs of construction products may not be comparable if they do not comply with EN 15804 and if they are not compared in a building context.

#### **PRODUCT**

Product name	Iccuna MSE inward opening wood- aluminium window
Place of production	Iccuna Oy, Ullavantie 10, 69600 Kaustinen, Finland
Period for data	Calendar year 2023
Averaging in EPD	No averaging
Variation in GWP-fossil for A1-A3 (%)	-

#### **ENVIRONMENTAL DATA SUMMARY**

Declared unit	1m2 of window
Declared unit mass	41,7 kg
GWP-fossil, A1-A3 (kgCO₂e)	8,39E+01
GWP-total, A1-A3 (kgCO₂e)	5,12E+01
Secondary material, inputs (%)	1,04
Secondary material, outputs (%)	59,9
Total energy use, A1-A3 (kWh)	550
Net freshwater use, A1-A3 (m³)	3,69







# PRODUCT AND MANUFACTURER

#### **ABOUT THE MANUFACTURER**

Iccuna is a Finnish door and window manufacturing company which provide wide range of products to all housebuilders. Iccuna windows are available made of wood-aluminium, PVC, aluminium or steel. In addition, Iccuna delivers profile doors with glazing, sliding doors and glass walls suitable for example to entrances, balconies and terraces.

Iccuna delivers windows and doors to different types of construction projects from private homes to public buildings such as retail, administrative and residential buildings.

Iccuna products are made according to measurements at Iccuna's factories in Finland.

#### PRODUCT DESCRIPTION

The studied product is inward opening wood-aluminium window with wooden frame and two sashes. The Inner sash is made of timbered pine and it has double insulated glass. The outer sash is made of aluminium and it has a floatglass. Wooden and aluminium parts are painted.

The window size is 1,23m x 1,48m. Frame depth is 170mm. The product is manufactured at the Iccuna factory in Kaustinen, Finland.

Optional devices such as shutters and blinds are excluded from study. All the production inputs and outputs of the standard window unit  $(1,23m \times 1,48m)$  is scaled to 1m2 for the calculation of the declared unit.

Windows are used in buildings to bring light inside and simultaneously to keep out cold air and excessive heat. Openable windows allow ventilation.

Further information can be found at www.iccuna.fi.

# PRODUCT RAW MATERIAL MAIN COMPOSITION

Raw material category	Amount, mass %	Material origin
Metals	9	EU
Minerals	57	EU
Fossil materials	3	EU
Bio-based materials	31	EU

#### **BIOGENIC CARBON CONTENT**

Product's biogenic carbon content at the factory gate

Biogenic carbon content in product, kg C	6,67
Biogenic carbon content in packaging, kg C	2,31

#### **FUNCTIONAL UNIT AND SERVICE LIFE**

Declared unit	1m2 of window
Mass per declared unit	41,7 kg
Functional unit	-
Reference service life	-

### **SUBSTANCES, REACH - VERY HIGH CONCERN**

The product does not contain any REACH SVHC substances in amounts greater than 0,1 % (1000 ppm).





# PRODUCT LIFE-CYCLE

#### SYSTEM BOUNDARY

This EPD covers the life-cycle modules listed in the following table.

Pro	duct st	tage		mbly ige			U	se sta	ge			Ei	nd of l	ife stag	ge		Beyond the system boundaries			
A1	A2	А3	A4	A5	B1	B2	В3	B4	В5	В6	В7	<b>C1</b>	C2	СЗ	C4	D				
×	×	×	×	×	MND	MND	MND	MND	MND	MND	MND	×	×	×	×					
Raw materials	Transport	Manufacturing	Transport	Assembly	Use	Maintenance	Repair	Replacement	Refurbishment	Operational energy use	Operational water use	Deconstruction/ demolition	Transport	Waste processing	Disposal	Reuse	Recovery	Recycling		

Modules not declared = MND. Modules not relevant = MNR

### **MANUFACTURING AND PACKAGING (A1-A3)**

The environmental impacts considered for the product stage cover the manufacturing of raw materials used in the production as well as packaging materials and other ancillary materials. Also, fuels used by machines, and handling of waste formed in the production processes at the manufacturing facilities are included in this stage. The study also considers the material losses occurring during the manufacturing processes as well as losses during electricity transmission.

The materials are transported to Iccuna production facility in Kaustinen. There the wooden parts of window are cutted, formed and painted.

Aluminium profiles have been already painted while coming to the factory. Then aluminium profiles are cutted and machined. Finally, after manufacturing wooden and aluminium components the window element is assembled. Glass, gaskets and hardware are installed.

Products are packed on a pallet and supported by wooden supports and wrapped in plastic film.

Wooden manufacturing waste consists of wooden chips and cut-offs. The Wood chips are used in production of municipal district heat. Cut-off waste of aluminium profiles is delivered to recycling company and aluminium is reused as raw material. Tap water is used to washing the spray-painting machine. This causes some water waste.

Manufacturing processes requires electricity, energy for heating and fuel for factory's internal transport.

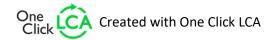
The use of green energy in manufacturing is demonstrated through contractual instruments (GOs, RECs, etc.), and its use is ensured throughout the validity period of this EPD.

### **TRANSPORT AND INSTALLATION (A4-A5)**

Transportation impacts occurred from final products delivery to construction site (A4) cover fuel direct exhaust emissions, environmental impacts of fuel production, as well as related infrastructure emissions.

Average distance of transportation from production plant to building site is calculated to be 328 km and transportation method is assumed to be truck. Empty returns are not taken into account as it is assumed that return trip is used by the transportation company to serve the needs of other clients.

Only electric handheld tools are used during the installation. The energy







consumption during the window installation is minimal, thus the environmental impacts are also negligible.

Since the product is designed for a specific location and packed correctly, there are no transportation or installation losses.

After transportation and installation wooden pallet and plastic packaging become waste. Wooden packaging and plastic packaging waste is recycled or incinerated. In this study, it is used assumptions for wooden and plastic packaging treatment according the Ecoinvent EU scenarios (Ref. Eurostat)

### PRODUCT USE AND MAINTENANCE (B1-B7)

This EPD does not cover the use phase.

Air, soil, and water impacts during the use phase have not been studied.

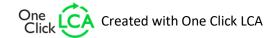
### PRODUCT END OF LIFE (C1-C4, D)

Energy consumption is assumed to be very low in module C. Energy is only used to dismantle the windows from the building with hand-held tools and transport them to the waste treatment plant by lorry to be sorted there. The transport distance is assumed to be 50 km.

According to the used end of life scenario EN 17213:2020 for timber windows and doorsets 70% of the glass and 5 % of metals, plastics, wood, paint and other materials end up in landfill. 30% of the glass is recycled and 95% of other materials such as metals, plastic and wood are recycled or incinerated.

Module D claims the benefit and load of material and energy recovery from packaging materials and the product. Incinerated materials, wood and plastics are used as a source of energy decreasing the demand for virgin fuel

production and use. Recycled materials such as aluminium are used as a secondary material of new product reducing the virgin aluminium production.

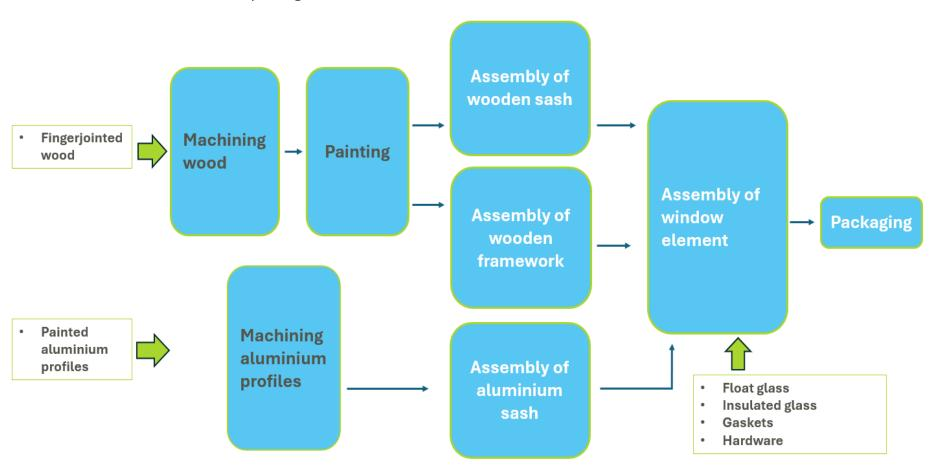






# **MANUFACTURING PROCESS**

ICCU□□ MSE Inward opening wood-aluminium window







# LIFE-CYCLE ASSESSMENT

#### **CUT-OFF CRITERIA**

The study does not exclude any modules or processes which are stated mandatory in the reference standard and the applied PCR. The study does not exclude any hazardous materials or substances. The study includes all major raw material and energy consumption. All inputs and outputs of the unit processes, for which data is available for, are included in the calculation. There is no neglected unit process more than 1% of total mass or energy flows. The module specific total neglected input and output flows also do not exceed 5% of energy usage or mass.

#### **VALIDATION OF DATA**

Data collection for production, transport, and packaging was conducted using time and site-specific information, as defined in the general information section on page 1 and 2. Upstream process calculations rely on generic data as defined in the Bibliography section. Manufacturer-provided specific and generic data were used for the product's manufacturing stage. The analysis was performed in One Click LCA EPD Generator, with the 'Cut-Off, EN 15804+A2' allocation method, and characterization factors according to EN 15804:2012+A2:2019/AC2021 and JRC EF 3.1.

### **ALLOCATION, ESTIMATES AND ASSUMPTIONS**

Allocation is required if some material, energy, and waste data cannot be measured separately for the product under investigation. All allocations are done as per the reference standards and the applied PCR. In this study, allocation has been done in the following ways:

Data type	Allocation
Raw materials	No allocation
Packaging material	No allocation
Ancillary materials	Allocated by mass or volume
Manufacturing energy and waste	Allocated by mass or volume

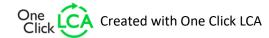
#### **AVERAGES AND VARIABILITY**

Type of average	No averaging
Averaging method	Not applicable
Variation in GWP-fossil for A1-A3 (%)	-

This EPD is product and factory specific and does not contain average calculations.

#### LCA SOFTWARE AND BIBLIOGRAPHY

This EPD has been created using One Click LCA EPD Generator. The LCA and EPD have been prepared according to the reference standards and ISO 14040/14044. The EPD Generator uses Ecoinvent v3.10.1 and One Click LCA databases as sources of environmental data. Allocation used in Ecoinvent 3.10.1 environmental data sources follow the methodology 'allocation, Cutoff, EN 15804+A2'.





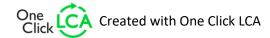


# **ENVIRONMENTAL IMPACT DATA**

### CORE ENVIRONMENTAL IMPACT INDICATORS - EN 15804+A2, PEF

Impact category	Unit	A1	A2	A3	A1-A3	A4	A5	B1	B2	В3	B4	B5	В6	В7	C1	C2	C3	C4	D
GWP – total <sup>1)</sup>	kg CO₂e	4,53E+01	2,41E+00	3,53E+00	5,12E+01	2,96E+00	8,70E+00	MND	6,57E-04	2,09E+00	2,64E+01	1,42E+00	-3,28E+01						
GWP – fossil	kg CO₂e	6,95E+01	2,41E+00	1,20E+01	8,39E+01	2,96E+00	2,32E-01	MND	6,55E-04	2,09E+00	3,17E+00	1,99E-01	-3,27E+01						
GWP – biogenic	kg CO₂e	- 2,45E+01	0,00E+00	- 8,47E+00	- 3,29E+01	0,00E+00	8,47E+00	MND	0,00E+00	0,00E+00	2,32E+01	1,22E+00	3,57E-01						
GWP – LULUC	kg CO₂e	2,20E-01	9,35E-04	1,03E-02	2,31E-01	1,05E-03	2,59E-04	MND	2,01E-06	8,43E-04	1,91E-04	1,21E-04	-5,31E-01						
Ozone depletion pot.	kg CFC-	7,04E-06	4,37E-08	6,95E-07	7,78E-06	5,89E-08	2,80E-09	MND	1,21E-11	4,10E-08	5,15E-09	4,87E-09	-4,67E-07						
Acidification potential	mol H⁺e	3,41E-01	1,33E-02	1,07E-01	4,62E-01	9,26E-03	9,46E-04	MND	3,85E-06	6,13E-03	3,43E-03	1,32E-03	-2,15E-01						
EP-freshwater <sup>2)</sup>	kg Pe	7,91E-03	1,58E-04	1,64E-03	9,71E-03	1,96E-04	4,55E-05	MND	6,09E-07	1,66E-04	1,56E-04	2,39E-05	-1,59E-02						
EP-marine	kg Ne	8,13E-02	3,82E-03	1,69E-02	1,02E-01	3,12E-03	1,00E-03	MND	6,04E-07	1,93E-03	1,67E-03	9,49E-04	-3,56E-02						
EP-terrestrial	mol Ne	6,00E-01	4,19E-02	2,90E-01	9,32E-01	3,40E-02	3,84E-03	MND	5,41E-06	2,10E-02	1,56E-02	5,44E-03	-3,61E-01						
POCP ("smog") <sup>3</sup> )	kg NMVOCe	2,26E-01	1,52E-02	5,45E-02	2,96E-01	1,45E-02	1,26E-03	MND	1,78E-06	9,32E-03	4,09E-03	1,90E-03	-1,30E-01						
ADP-minerals & metals <sup>4</sup> )	kg Sbe	6,79E-04	7,34E-06	4,50E-05	7,31E-04	9,69E-06	4,75E-07	MND	8,84E-09	9,23E-06	2,86E-06	4,28E-07	4,65E-04						
ADP-fossil resources	MJ	9,17E+02	3,35E+01	5,36E+02	1,49E+03	4,16E+01	2,43E+00	MND	1,52E-02	2,90E+01	3,98E+00	4,17E+00	-4,86E+02						
Water use <sup>5)</sup>	m³e depr.	6,59E+06	1,57E-01	5,82E+01	6,59E+06	2,04E-01	6,62E-02	MND	4,15E-04	1,66E-01	6,15E-01	2,11E-02	-4,82E+01						

<sup>1)</sup> GWP = Global Warming Potential; 2) EP = Eutrophication potential. Required characterisation method and data are in kg P-eq. Multiply by 3,07 to get PO4e; 3) POCP = Photochemical ozone formation; 4) ADP = Abiotic depletion potential; 5) EN 15804+A2 disclaimer for Abiotic depletion and Water use and optional indicators except Particulate matter and Ionizing radiation, human health. The results of these environmental impact indicators shall be used with care as the uncertainties on these results are high or as there is limited experience with the indicator.



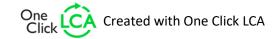




### **USE OF NATURAL RESOURCES**

Impact category	Unit	A1	A2	A3	A1-A3	A4	A5	B1	B2	В3	B4	B5	В6	В7	C1	C2	C3	C4	D
Renew. PER as energy <sup>8)</sup>	МЈ	2,35E+02	5,24E-01	1,26E+02	3,61E+02	7,19E-01	- 7,20E+01	MND	4,18E-03	6,98E-01	- 2,07E+02	- 1,09E+01	-1,84E+02						
Renew. PER as material	MJ	2,26E+02	0,00E+00	7,42E+01	3,00E+02	0,00E+00	- 7,42E+01	MND	0,00E+00	0,00E+00	- 2,15E+02	- 1,13E+01	2,54E+00						
Total use of renew. PER	MJ	4,61E+02	5,24E-01	2,00E+02	6,61E+02	7,19E-01	- 1,46E+02	MND	4,18E-03	6,98E-01	- 4,22E+02	- 2,22E+01	-1,81E+02						
Non-re. PER as energy	MJ	1,05E+03	3,35E+01	5,29E+02	1,61E+03	4,16E+01	3,63E-01	MND	1,52E-02	2,90E+01	- 3,96E+01	-5,75E-01	-4,86E+02						
Non-re. PER as material	MJ	2,94E+01	0,00E+00	7,02E+00	3,65E+01	0,00E+00	- 7,02E+00	MND	0,00E+00	0,00E+00	- 2,80E+01	- 1,47E+00	1,39E+01						
Total use of non-re. PER	MJ	1,08E+03	3,35E+01	5,36E+02	1,65E+03	4,16E+01	- 6,66E+00	MND	1,52E-02	2,90E+01	- 6,76E+01	- 2,05E+00	-4,73E+02						
Secondary materials	kg	4,34E-01	1,52E-02	2,81E-01	7,30E-01	1,91E-02	1,66E-03	MND	2,52E-06	1,58E-02	6,01E-03	1,52E-03	8,31E+00						
Renew. secondary fuels	МЈ	5,58E-02	1,80E-04	2,50E+00	2,56E+00	2,41E-04	1,67E-05	MND	2,01E-08	1,72E-04	1,15E-04	2,84E-05	-5,27E-03						
Non-ren. secondary fuels	MJ	1,06E-01	0,00E+00	0,00E+00	1,06E-01	0,00E+00	0,00E+00	MND	0,00E+00	0,00E+00	0,00E+00	0,00E+00	0,00E+00						
Use of net fresh water	m³	3,15E+00	4,32E-03	5,30E-01	3,69E+00	5,60E-03	-6,22E-03	MND	1,32E-05	4,59E-03	2,44E-03	-6,21E-02	-1,05E+00						

<sup>8)</sup> PER = Primary energy resources.





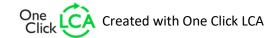


### **END OF LIFE – WASTE**

Impact category	Unit	A1	A2	А3	A1-A3	A4	A5	B1	B2	В3	B4	B5	В6	B7	C1	C2	C3	C4	D
Hazardous waste	kg	6,11E+00	4,99E-02	5,84E-01	6,74E+00	5,97E-02	1,58E-02	MND	3,85E-05	4,53E-02	1,37E-01	7,89E-03	-6,21E+00						
Non-hazardous waste	kg	9,98E+01	9,94E-01	1,78E+01	1,19E+02	1,26E+00	1,10E+01	MND	2,98E-03	1,10E+00	1,92E+01	8,35E+01	-6,95E+01						
Radioactive waste	kg	3,48E-03	9,13E-06	7,95E-03	1,14E-02	1,32E-05	1,68E-06	MND	1,08E-07	1,35E-05	4,78E-06	9,47E-07	-2,02E-03						

### **END OF LIFE – OUTPUT FLOWS**

Impact category	Unit	A1	A2	А3	A1-A3	A4	A5	B1	B2	В3	B4	B5	В6	В7	C1	C2	С3	C4	D
Components for re-use	kg	0,00E+00	0,00E+00	0,00E+00	0,00E+00	0,00E+00	0,00E+00	MND	0,00E+00	0,00E+00	0,00E+00	0,00E+00	0,00E+00						
Materials for recycling	kg	3,44E-02	0,00E+00	5,94E-01	6,28E-01	0,00E+00	1,59E+00	MND	0,00E+00	0,00E+00	1,15E+01	0,00E+00	0,00E+00						
Materials for energy rec	kg	3,34E-02	0,00E+00	6,70E+00	6,73E+00	0,00E+00	1,47E+00	MND	0,00E+00	0,00E+00	1,35E+01	0,00E+00	0,00E+00						
Exported energy	MJ	1,87E-01	0,00E+00	0,00E+00	1,87E-01	0,00E+00	8,09E+00	MND	0,00E+00	0,00E+00	0,00E+00	0,00E+00	0,00E+00						
Exported energy – Electricity	MJ	0,00E+00	0,00E+00	0,00E+00	0,00E+00	0,00E+00	3,41E+00	MND	0,00E+00	0,00E+00	3,34E+01	0,00E+00	0,00E+00						
Exported energy – Heat	MJ	0,00E+00	0,00E+00	0,00E+00	0,00E+00	0,00E+00	4,68E+00	MND	0,00E+00	0,00E+00	4,59E+01	0,00E+00	0,00E+00						







# **VERIFICATION STATEMENT**

#### **VERIFICATION PROCESS FOR THIS EPD**

This EPD has been verified in accordance with ISO 14025 by an independent, third-party verifier by reviewing results, documents and compliancy with reference standard, ISO 14025 and ISO 14040/14044, following the process and checklists of the program operator for:

- This Environmental Product Declaration
- The Life-Cycle Assessment used in this EPD
- The digital background data for this EPD

Why does verification transparency matter? Read more online
This EPD has been generated by One Click LCA EPD generator, which has been verified and approved by the EPD Hub.

#### THIRD-PARTY VERIFICATION STATEMENT

I hereby confirm that, following detailed examination, I have not established any relevant deviations by the studied Environmental Product Declaration (EPD), its LCA and project report, in terms of the data collected and used in the LCA calculations, the way the LCA-based calculations have been carried out, the presentation of environmental data in the EPD, and other additional environmental information, as present with respect to the procedural and methodological requirements in ISO 14025:2010 and reference standard.

I confirm that the company-specific data has been examined as regards plausibility and consistency; the declaration owner is responsible for its factual integrity and legal compliance.

I confirm that I have sufficient knowledge and experience of construction products, this specific product category, the construction industry, relevant standards, and the geographical area of the EPD to carry out this verification.

I confirm my independence in my role as verifier; I have not been involved in the execution of the LCA or in the development of the declaration and have no conflicts of interest regarding this verification.

HaiHa Nguyen, as an authorized verifier acting for EPD Hub Limited 27.05.2025





